How do you lead Employees to emerge Stronger from these Uncertain times?

We want to help teams overcome the challenges of this global situation and working remotely!

FREE Remote Experience Monitor
Based on Science
Performed with Simple Technology





 \bigcirc

MPACT CORONA OUTBREAK

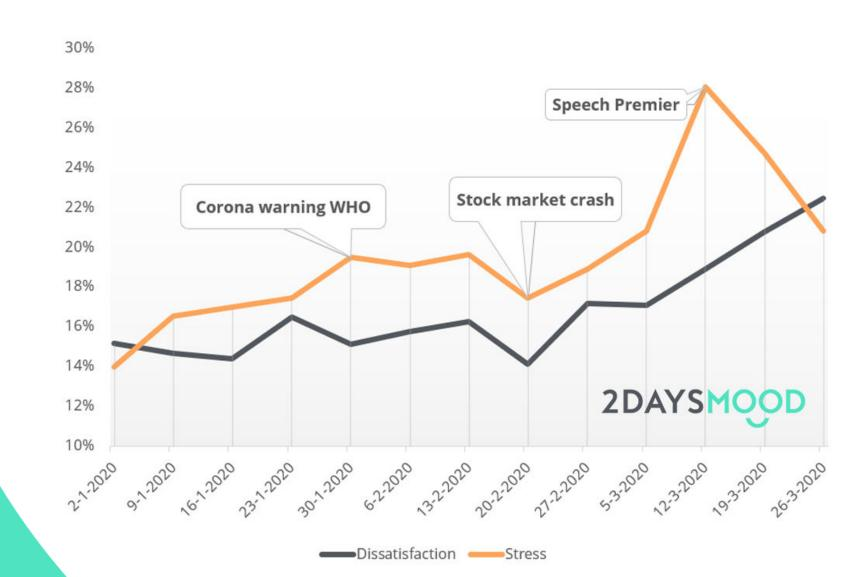
Working from home, in isolation or chaos, uncertainty, too little work or high workload... This has an impact on organizations.

We see that in recent data from >60 companies

Employee well-being, motivation and performance are affected.

How can you, as a (team) leader, make a positive change?

Raise in Employee Stress and Dissatisfaction



Impact of corona crisis on businesses

DEVELOPMENT REMOTE MONITOR

Together with People Analytics expert Empatix, we investigated which factors are now decisive for a healthy (remote) working climate, employee well-being and engagement.

As a CEO, HR or team leader you get realtime insight into those factors. **Fast, simple and anonymous!**

This way you can effectively cultivate a resilient, connected organization.



PULSE SURVEY IN 60 SECONDS

Employees complete a survey in 60 seconds, completely anonymously, via email or app. They provide feedback on...

the) r	m	$\cap \cap$	$\mathbf{\Omega}$	$\mathbf{\Lambda}$
$U \cup C$			$\mathbf{U}\mathbf{U}$	U	U

- *dedication to their work*
 - (lack of) trust
- empathy of managers
- ...and more!



o • ۲۵ ما 76% = 18 MOOD	2DAYS
ation] sufficiently rms me about ant matters and	info
ments these days	-
	-
ments these days	develop
ments these days	0 1
ments these days strongly disagree disagree	Image: organized control 1 Image: organized control 2


	0.0	
2D.	AYSMC	● ③ 膏 ᡎ 76% ∎ 18:11
co	worke avy wo	eagues help ers who have rkloads these days.
0	1	strongly disagree
0	2	disagree
	3	Neutral

Neutral	3	
agree	4	0
strongly agree	5	0

4/16



nd well-being



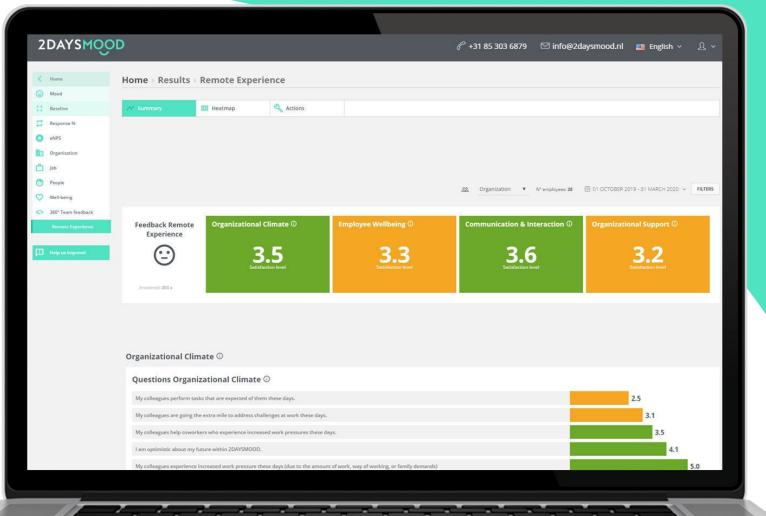
CONTINUOUS INSIGHT & PRIORITY FEEDBACK

You get continuous insight into the results at organizational and team level. Through smart real-time dashboards and weekly reports you can see which themes need attention.

- Mood percentages

- Changes and trends
- Heatmap with priorities

DAYSMOOD	& +31 85 303 6879 ⊠ info@2daysmood.nl 📰 English × 윤 ×
Home Mood Baseline Response % eNPS Organization	Home > Survey > Remote Experience Summary III Heatmap III Heatmap Actions III B April 2020 - 9 april 2020 Team 88 Organization N* employees 8
People Wellbeing Go 360° Team feedback Remote Experience Help us improvel	Feedback Mood Stress O Dissatisfaction O Satisfaction O Excitement O 19% 19% 11% 0 14% 0
	Trend Mood DEST DEST DEST DEST DEST DEST DEST DEST





Satisfaction score per question Answers to open questions

FREE MONITOR & 4 WEEK PROGRAM

We have developed a program to influence the working climate and well-being of your (remote) workforce as positively and quickly as possible.

Week 1: Remote Experience questions (baseline) Week 2-4: Mood & Actions (monitor effect)

How to continue? (optional paid version)

- Realtime insight stress, excitement, (dis)satisfaction
- Repeat Remote Experience (changes & effect)
- Open/Custom questions New Normal (co-creation)

Start simple and safe!

We only need email addresses of participants. We care about your privacy and process all data in double-secured systems. 99



DO YOU HAVE ANY QUESTIONS?

I am happy to help!

Marvin Deitz MS, PhD. Culture Improvement Expert

+1 877 560 5790 marvin@2daysmood.com

<u>linkedin.com/in/marvindeitz/</u> 2daysmood.com/us/remote-experience-monitor/



